# T8V.350

## SPECIFICATIONS



Power at crankshaft	257 kW [349 hp]
Displacement	4.5 l [272 in³]
Configuration	8 cylinders V design 90° 4 valves per cylinder
Operation type	4 strokes Diesel
Bore & Stroke	86 x 96 mm [3.39 x 3.78 in]
Compression ratio	15.8 : 1
Rated speed	3800 rpm
Idling speed	550 rpm
Peak torque	762 Nm
Peak torque speed	2600 rpm

Engine base	Toyota
Fuel system	Direct injection High pressure Common Rail Electronically controlled
Air intake	Twin turbocharger
Cooling	Closed cooling with heat exchanger
Max mounting angle	7° Front down 7° Front up
Alternator	12 Volt 120 Amp
Rating	M6
Emission compliance	EPA marine Tier 3 RCD2 2013/53/EU
Dry weight	435 kg [959 lbs]



## T8V.350

### 257 kW [349 hp] at 3800 rpm

#### **TECHNICAL DESCRIPTION**

#### **ENGINE BLOCK**

- 8 Cylinders V design 90°
- 4 Valves per cylinder
- Dual Overhead camshafts (DOHC)
- Water cooled exhaust manifold
- Internal balancers

#### **FUEL SYSTEM**

- Common Rail injection system
- Fuel filter with hand primer
- Integrated fuel cooler

#### LUBRICATION SYSTEM

- Replacable full-flow oil filter
- Oil dipstick
- Transmission oil cooler

#### COOLING SYSTEM

- Closed cooling with heat exchanger
- Gear driven self-priming raw water pump
- Coolant circulating pump
- Water cooled exhaust elbow

#### **ELECTRICAL SYSTEM & INSTRUMENTATION**

- 12 V / 120 A alternator
- 12 V Electrical system
- Complete instrumentation including key switch and alarms

#### **AIR INTAKE**

Twin turbocharger

#### OTHER FEATURES

Flexible engine mountings

#### **OPTIONAL EQUIPMENTS & ACCESSORIES**

- Complete marine propulsion systems
- Marine transmission adaptation kits
- Throttle and shift controls
- Additional instrumentation, Flying bridge extension harness
- Complete fuel systems
- Complete exhaust systems

#### **RATINGS**

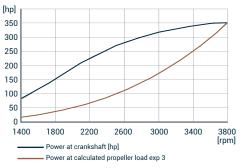
- Up to 500 annual operating hours
- Load factor up to 35%
- Full power for no more than 30 minutes out of each 8 hours of operation. The remaining time must be at, or below cruising speed

#### **TRANSMISSIONS**

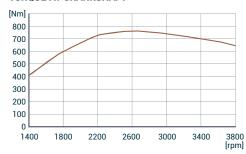
 Contact your local Nanni dealer for more details and availability for transmission model and type.

#### **PERFORMANCE CURVES**

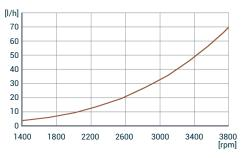
#### POWER AT CRANKSHAFT



#### **TORQUE AT CRANKSHAFT**



#### **FUEL CONSUMPTION**



#### **DIMENSIONS**

